ENGINEERING CHEMISTRY



ELECTRICAL ENGG.

Under SCTE&VT, Odisha

PREPARED BY



LIPSHA RANI BARIK
LECTURER OF CHEMISTRY

Dept of Humanities

KALINGA NAGAR POLYTECHNIC.

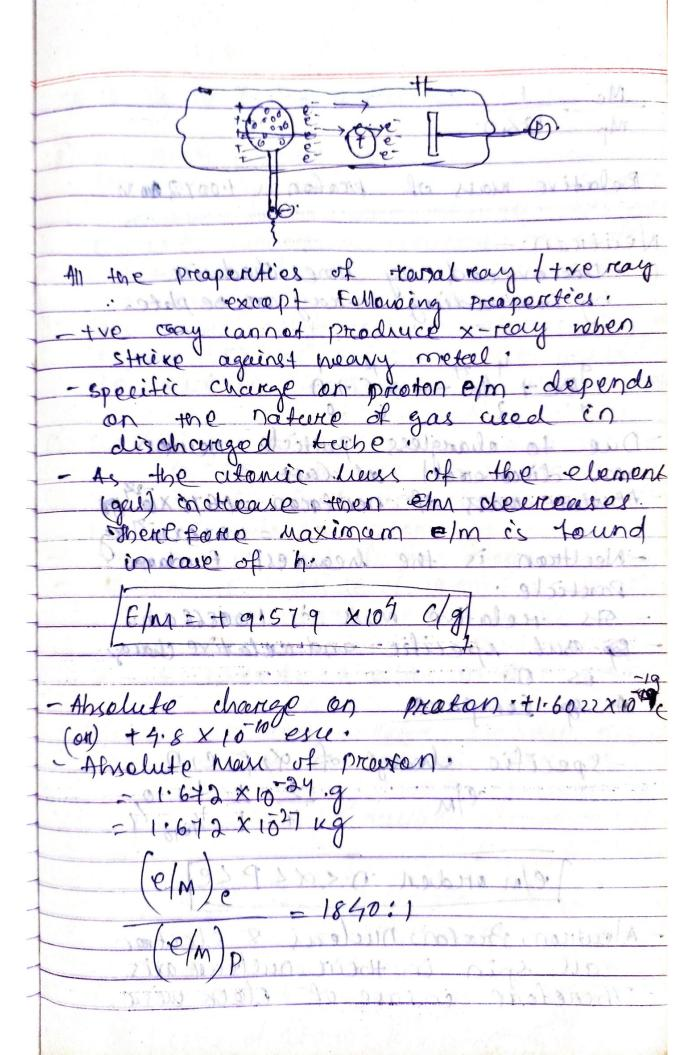
TARAPUR, JAJPUR ROAD

STRUCTURE OF ATOM

- There are 3 fundamental particle of
electron, neceton, praton.
The state of the s
of was 1st discovered by) hours
in methodo ray experiment
electron: Thomson in contrade ray experiment.
H very high voltage
one (I a de la
at vory law press
Ha most H titl so an I was
Ho A H + H 10000 1 100
the the
(B) + (D) a no fo wall
1 Stigling starts from the
- Cathode roug initially starts from the alon the flow alon calledes to the atom, the flow is is
alon califolds to the atom of this is of the cathold ray continue. This is
of the catholic range pareticles.
Flow of rely changed particles. This particles are alled as elector
This particles are all
my soay were eigeenst
- nahous cuttout surger sing offet?
(1) MO tol - Tradition
9 Flourescent Screen - Freduct product effect. 1) with spin sheek - gives mechanical effect. 2) with sphoto greaphic splate - fogged 2) with photo greaphic splate - fogged 2) with photo greaphic splate - fogged 2) with photo greaphic splate - fogged
a with spin shook - give - fogged
a with photo graphic spreadice cathode - produce
(5) Against heavy menu
with spin sheek graphic splate - fogged with photo graphic splate - fogged Against heavy metal anti-cathode - produce y-ray.
Specific Charge (P/m) Determined by J. Thomson.
Specific charge by J. J. Thomson
Determine

EXECUTIVE OF ALONA the found its voiling A specific charge (F/m) fore costhodo ray is independent to the nature in discharged tube Ansolute charge of electron was determined my Robert williano my oil deap o'x preement. He found charge en an elettron -1.6022x10-19c. esu = electro etatec cenit) Relative durge an electron 2 anit regertive charage. an electron was found 9.1 10 3/29 9.1×10-289 - on increasing the velocity of electrian mous of electron increases called reduced has of e (m) timinamor somesty was - 36 relacity of electron becomes equal to relocity of light, then reduced Praton:-It was discovered by E. Goldstein during canal reary on the may expt.

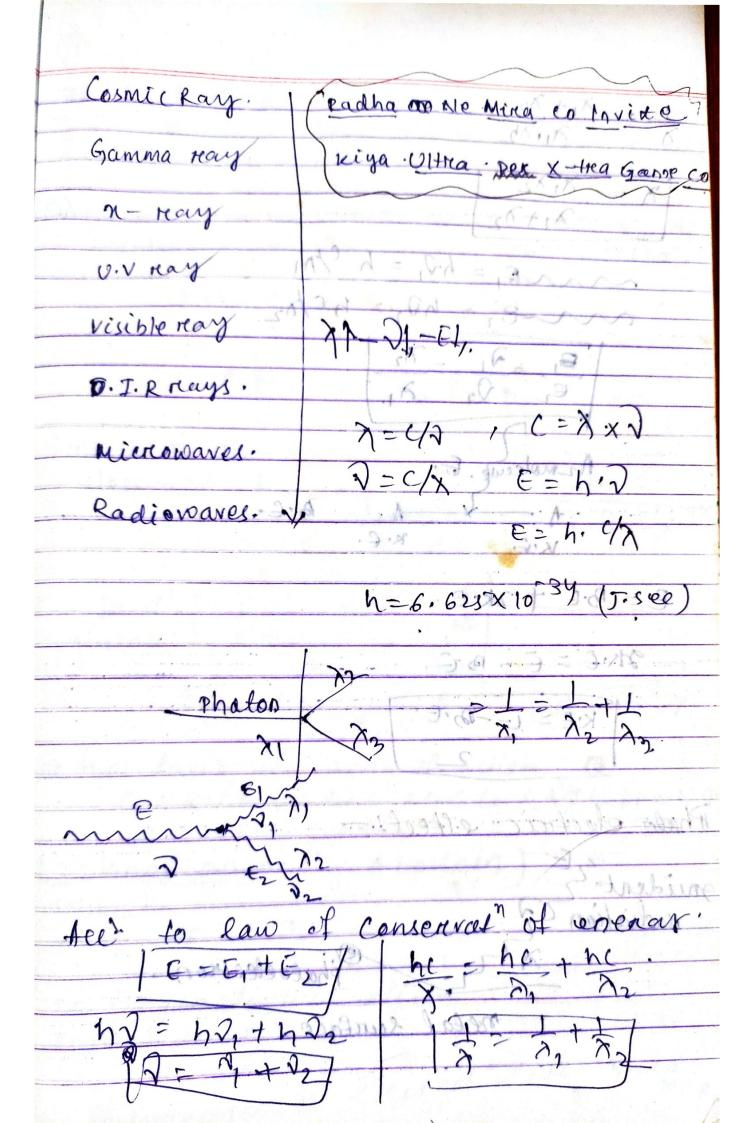
110-11-40

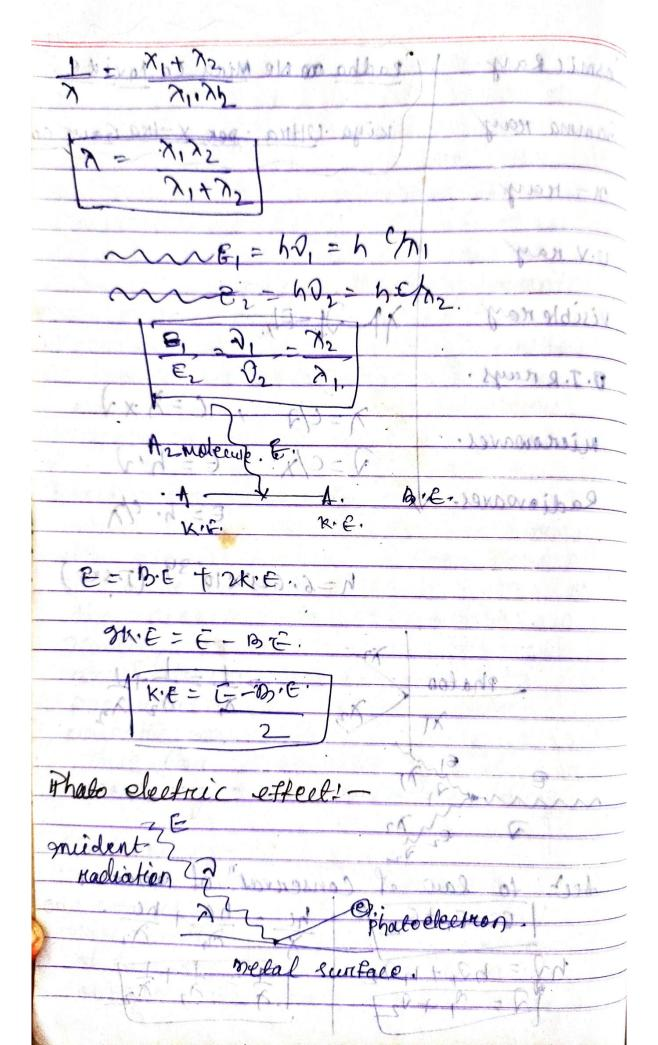


: 1840. Relative mass of praton is 1.0072 mm - Deccovered by James chaducity Neutrean: by bembarding or kay on se plate discoverse of neutocon heaviest fundamen relative mass is 1:00866 ame of out specific and relative charge f & Compane - Specific charge of e/m order ocaLPLE Mentron, Proton, nucleus & electro spin in their nuclèar axi Therefore in case of clock we'se

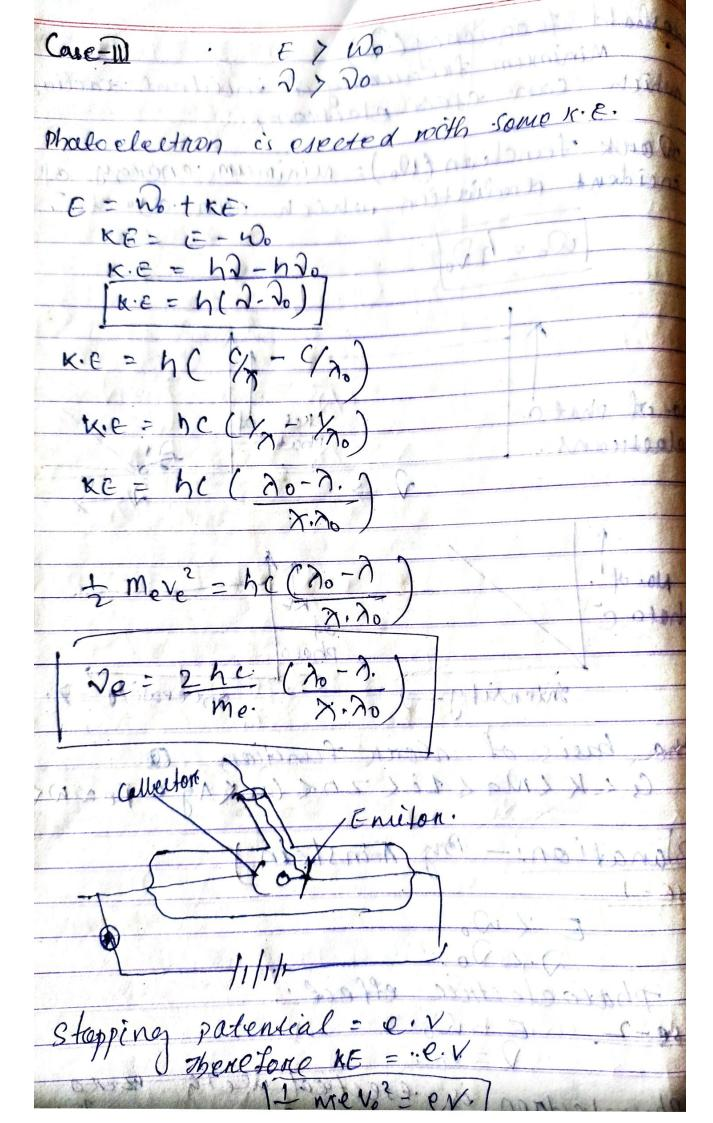
spin ty and ton anticlocknise -y, · Plums pudding Model! - Atom is aspherical and entire sphere is formed with the change. e are emborded arounds the center like raisin in the plume pudding a beeds in earler melon. This muchel only explains reletrically neutral nature of alon but failed to explain & scattering exerciment. ente escertum is flound alistrantenous A- scattering experiment: on the basis of a-scattering experiment . Ruthereford prepared pullean model of cetom. 99% inper part of the abom is hollow. At massive particle (proton & neutrons) are concentrated at the centure of the atom in very small volume. This is called Mullow of the atom ofference our callod cleeting. Diameter of Atom - Maton - 10-8 mg 10 m Diameter of Mullery Roulers 10-13cm 10-15 Matom 2 10 × 1 puelues ACTIVATED TO PROPER Volodation - Matom vol of Mudes Size of atom = 10 x size of 10

Defecter-massimo not boxo ut a - According to noxwell clark theory of etretto nagnetic readiation noben revolves around the rulus recleases efectaonagnetic convature decreases, eteltan fech its nucleus sut othis doesn't happeniala injoyes place Exertain if releases energy continues atomic spectroem should be continued - Atomic spectrum is found discontinous spectrum. Electro magnetic waves! naves having no particle associate with electric field & magnetic teel 2 12 to each other 12 11 to the direction of propagation. Having constant volacity. 3× 108 m/sec , needs no medicin to propagate are called electroaragnetic waves These have same relacity bound Melen miss having ranponicie worke Congth & decreasing order of inverte Congth & decreasing anders obtain called electronagnetic spectry

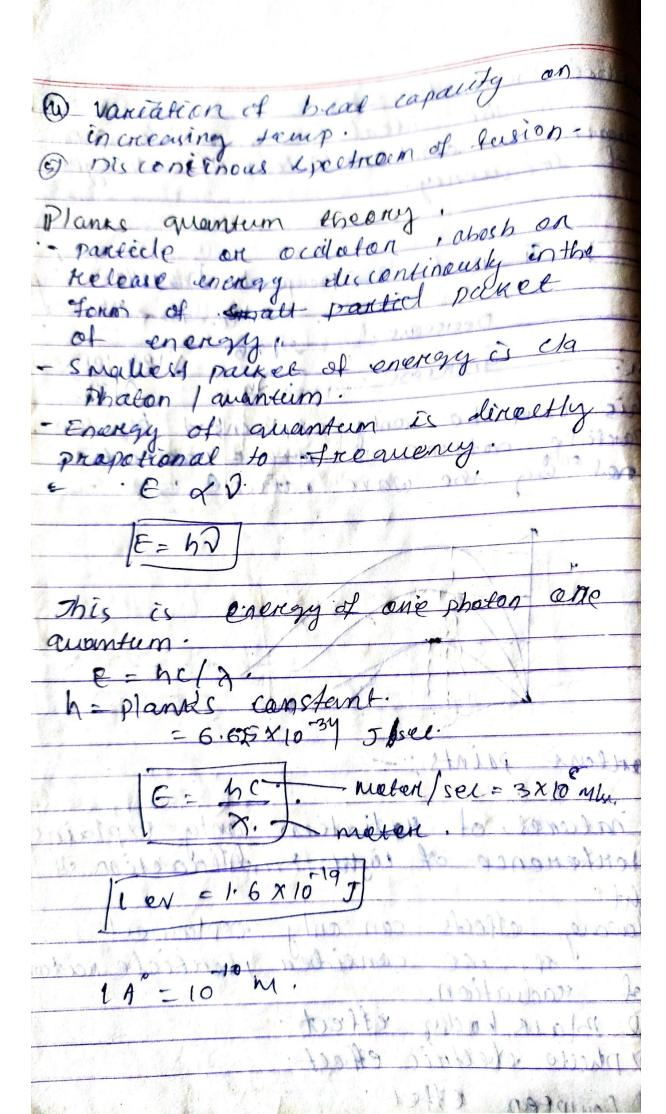




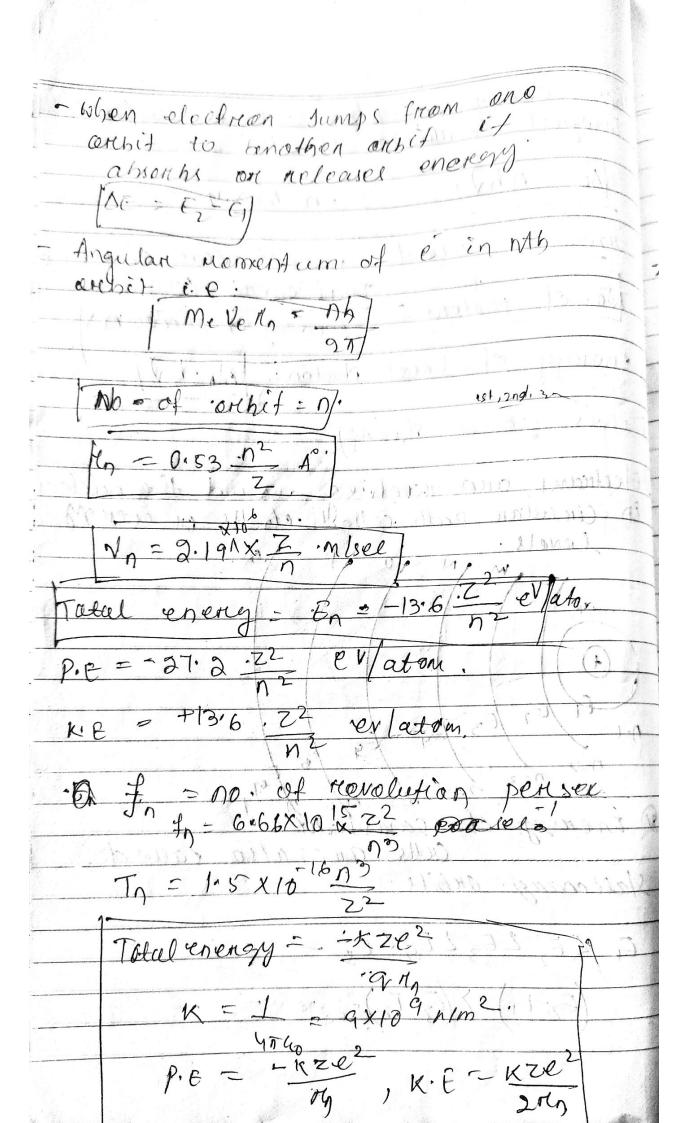
W. Threshold frequency (20)
Minimum frequency of incident cadia;
which can excel electron. @ work function (No) = minimum energy of incident repolication which can excelte: Wo = h Do no. of phato. electrons photo e Interior H Intensity -- On the basis of work function Q GLK (Ma L Li L ZO C CUX AG L FR & WA Explanation: - By Einstein E YWO no phatoelectric effect. Photoelectron is esected we'th

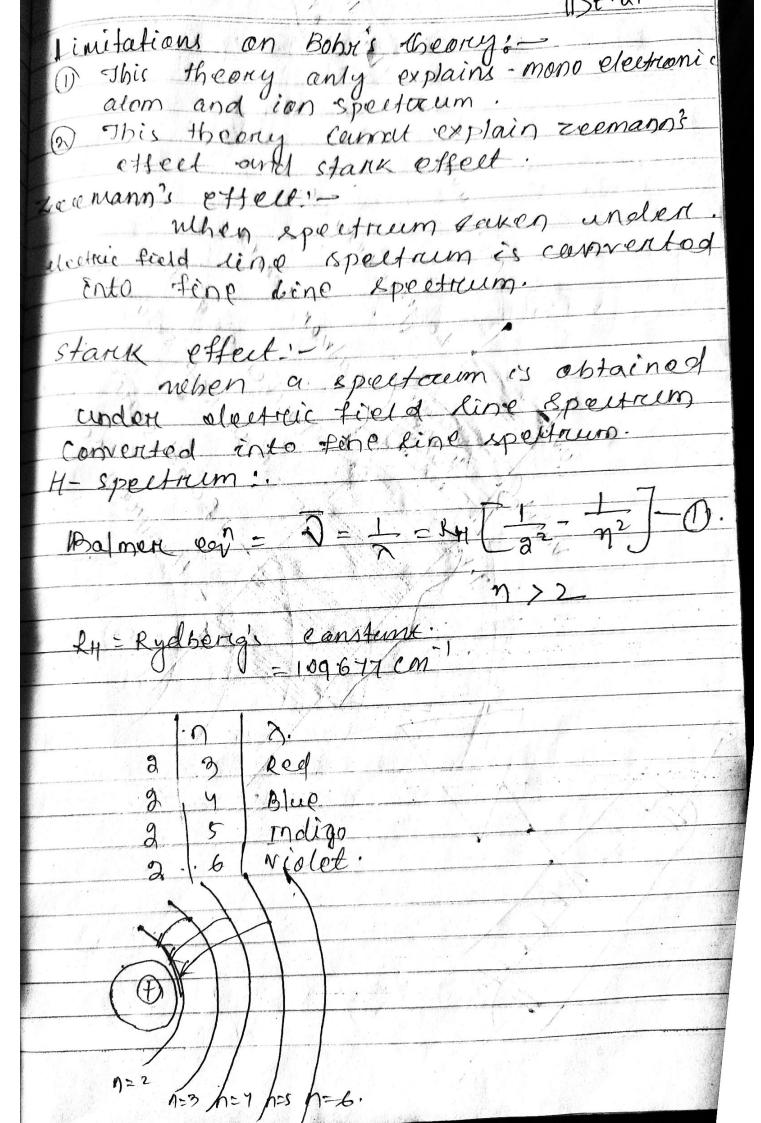


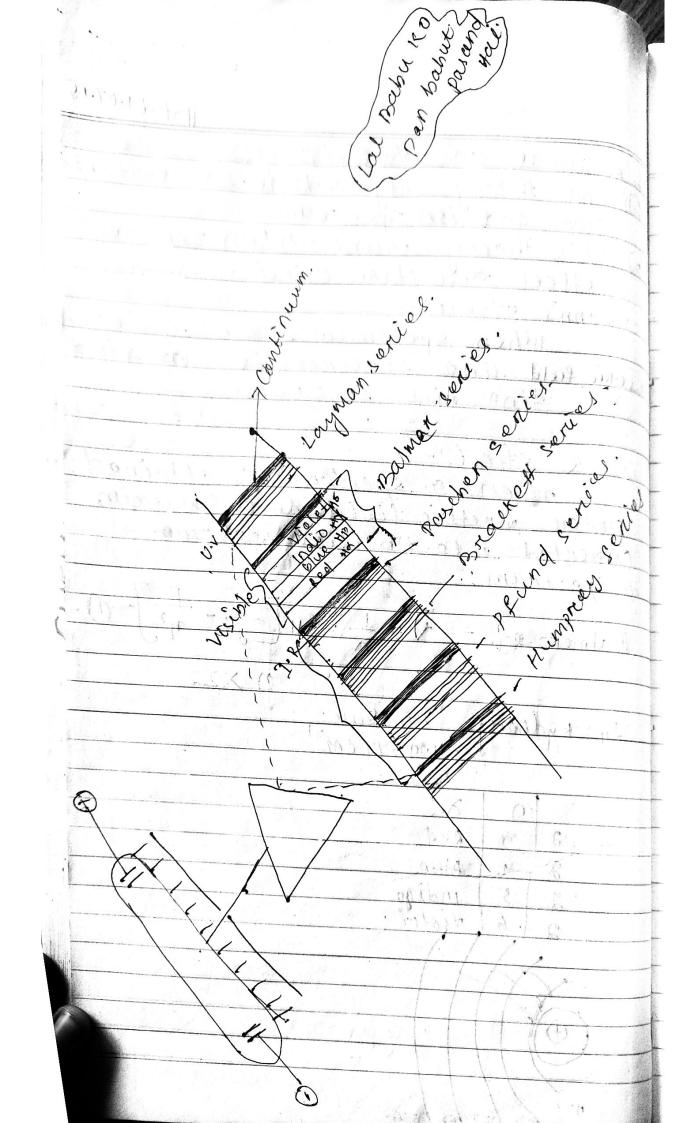
Black body readiation: The ideal body which can absorb on emit radiation of all types treamency > Red = 12 > Desepted - Is y ellow-, Blup. To bhite Deckeuse, 0x 10. This can be only explainted by the Particle noteine of mature radiation Importent paints: Nove natures, of Madiation conty explains intertenence of eight & diffraction of light " Following effects can only explained readiation. 1 Black body effect. De pheeto efeltric effect. 3 Compten effet

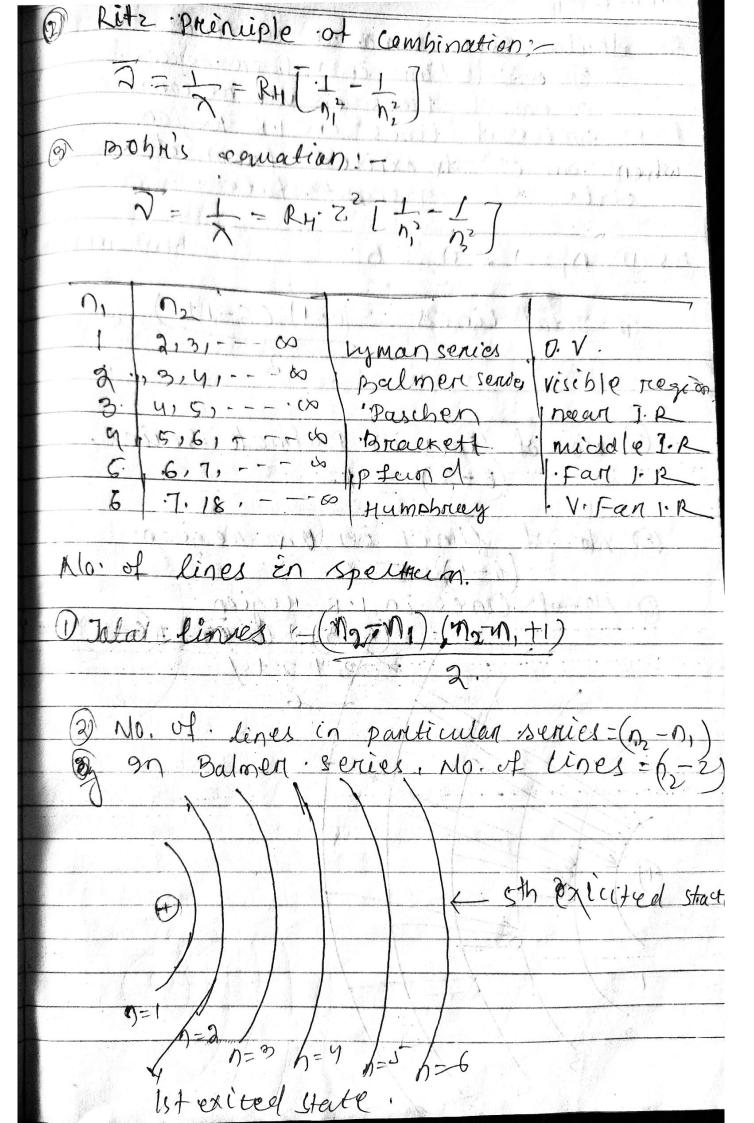


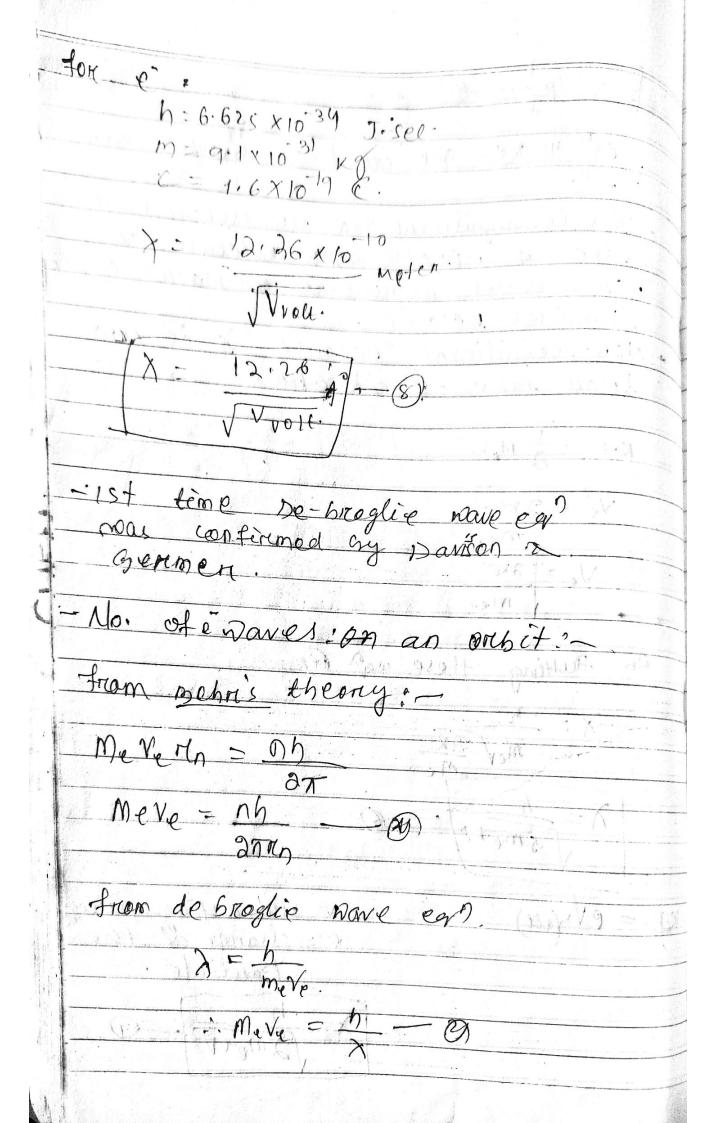
The energy about of ho emitted is $\Delta E = 0.67$, n = 1.3.3.4 = -This is called quantisation of energy No. of photons = Energy of photon is Energy of Inval- photon = NA. 47 Bohn's alonie theory 3 Defections are revolving around the nucleus in circular path called chells on energy lievell. · 大方 757 & Energy of canstant cells and also called Stateoning onbits. E, ZE, ZE, ZE, ZE, ZE, ZE, (E2-E1) ? (E3-E2) X [E3 [E3) >

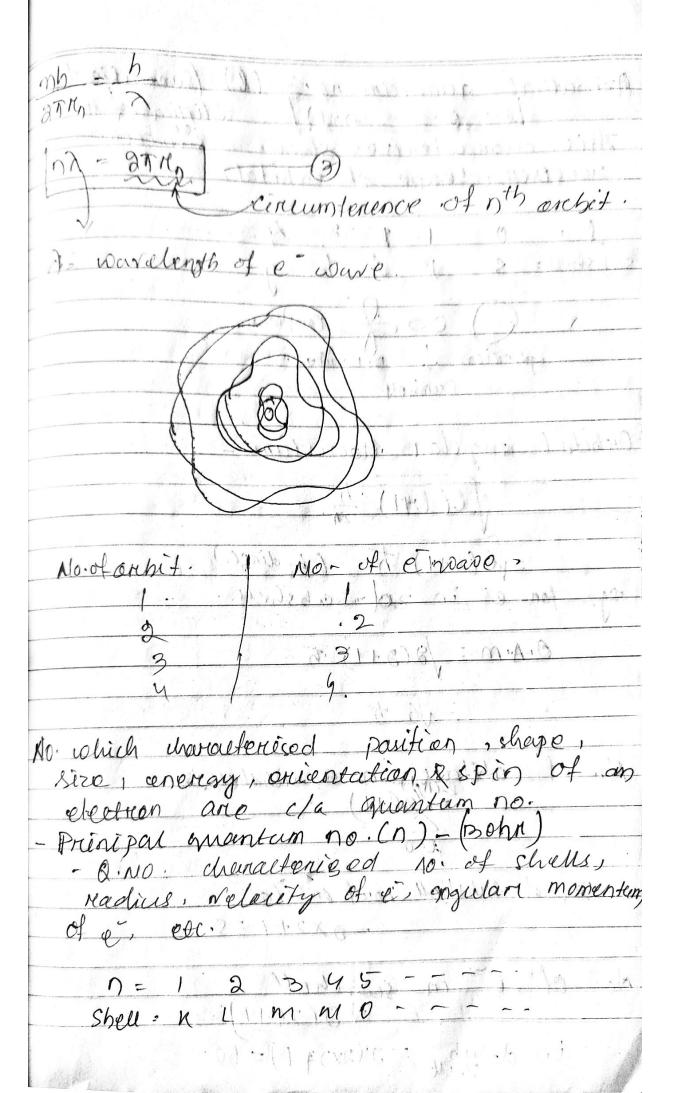


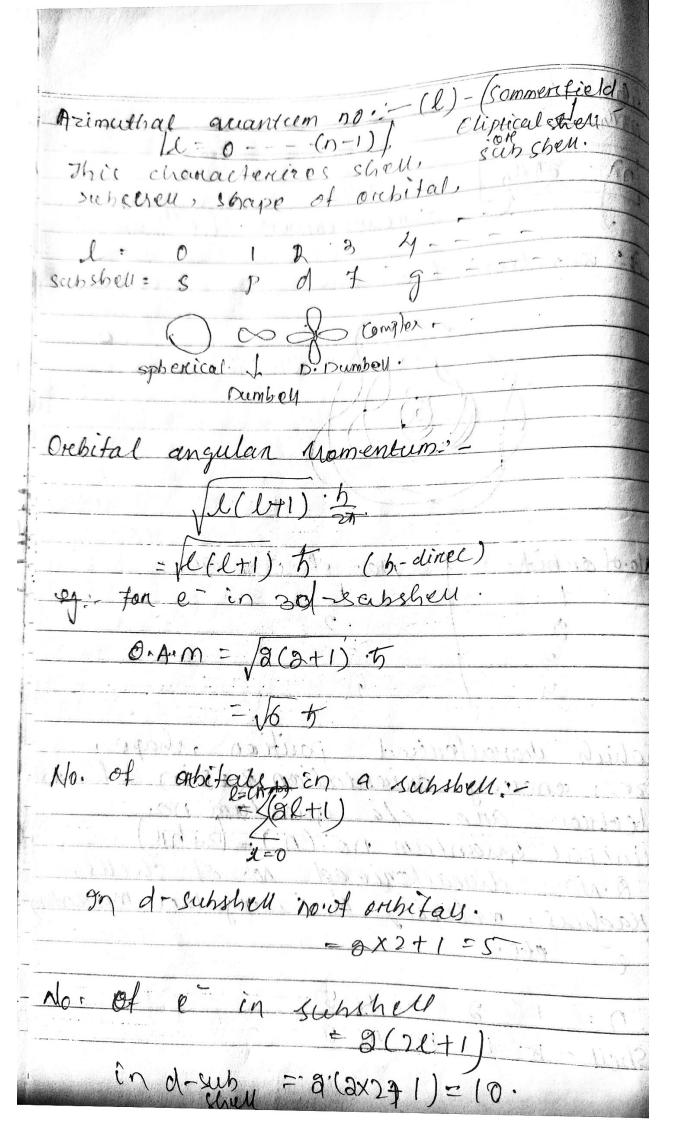


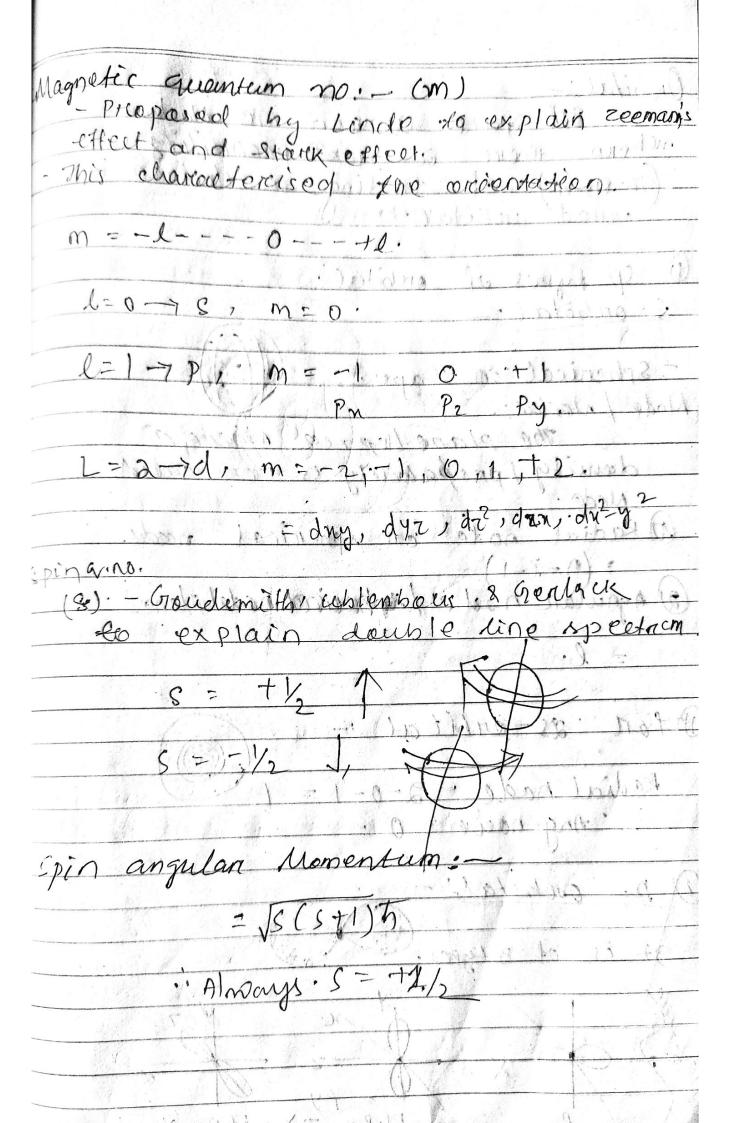


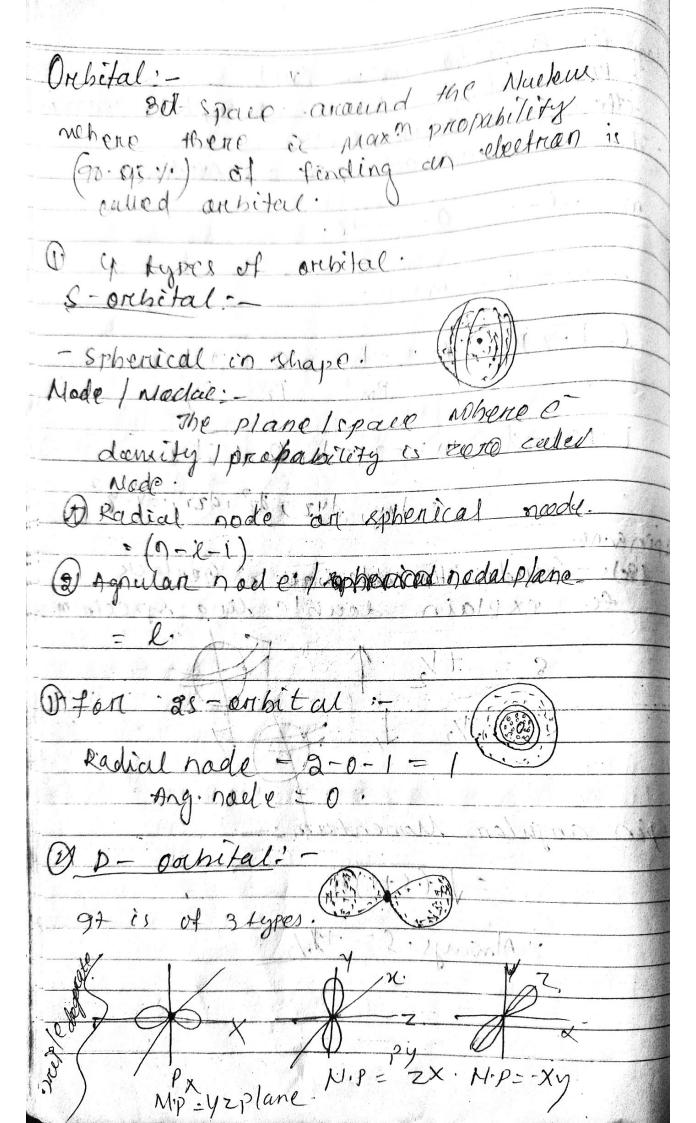


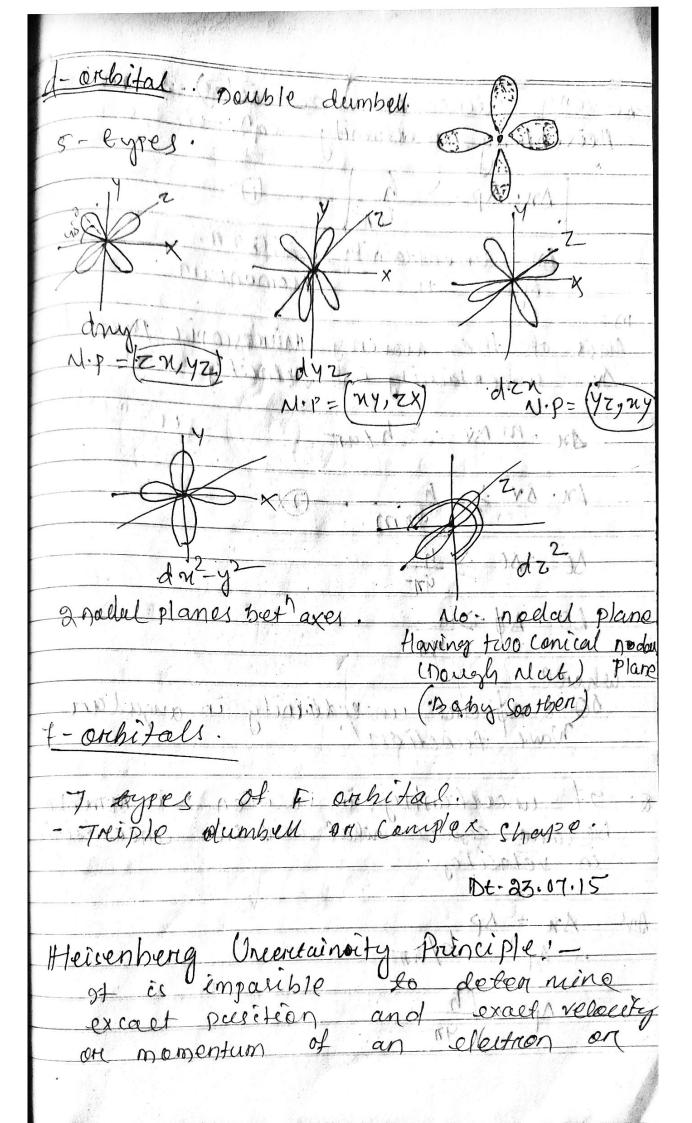


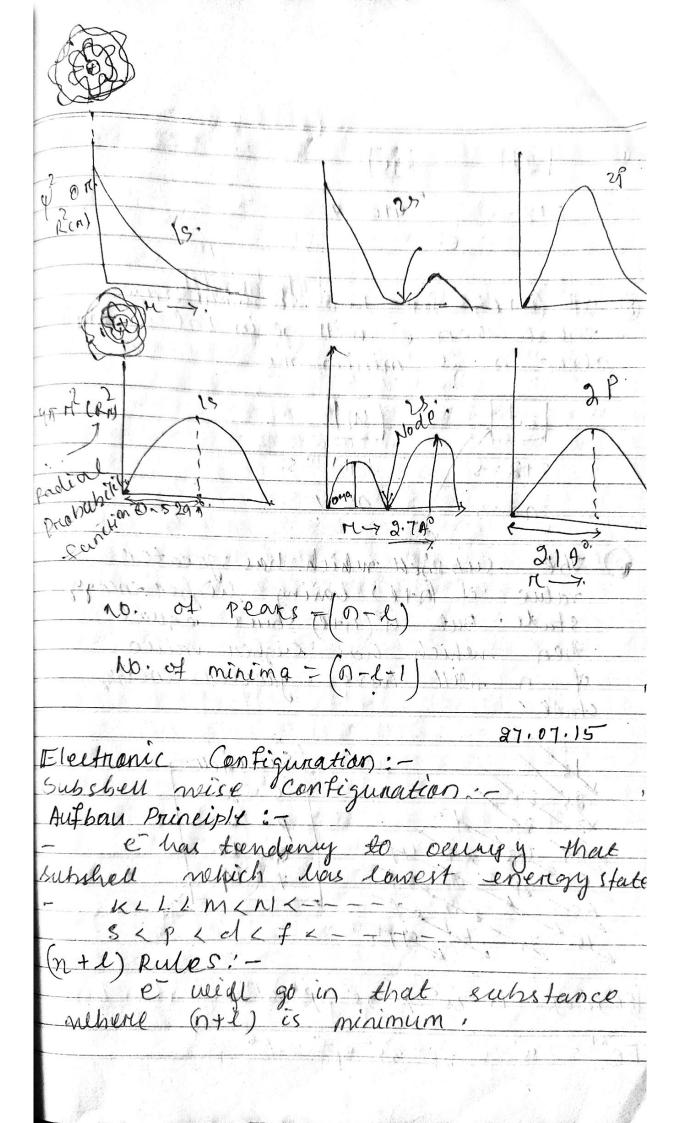


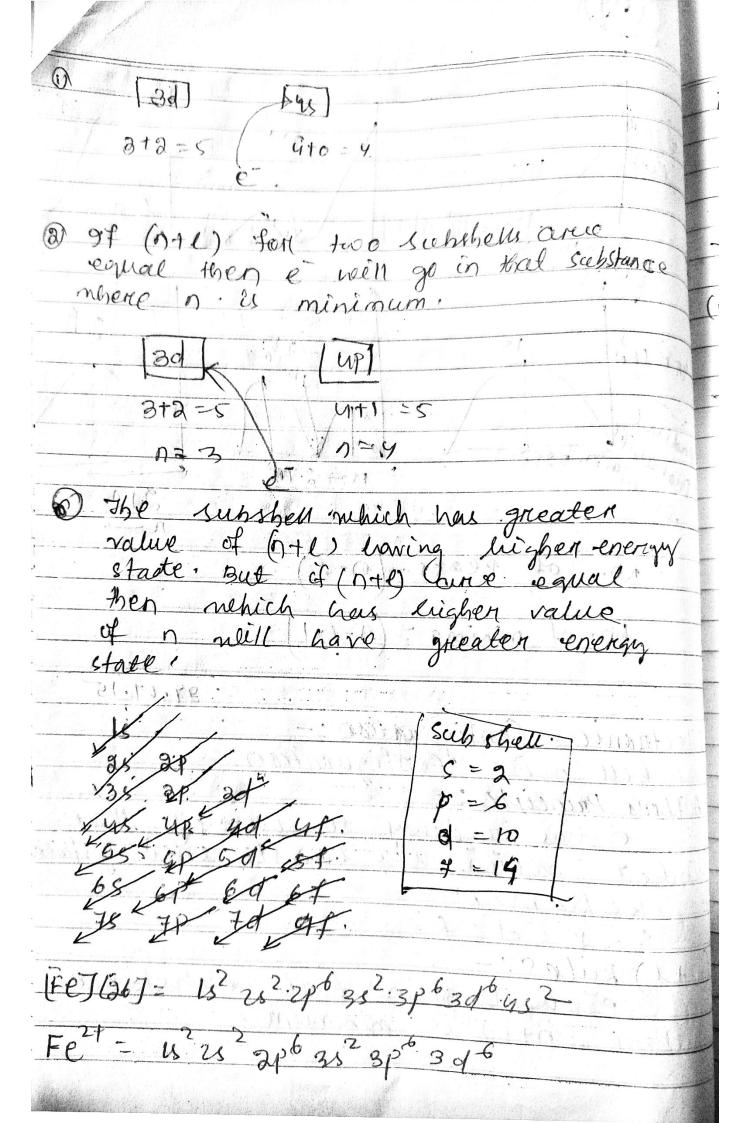


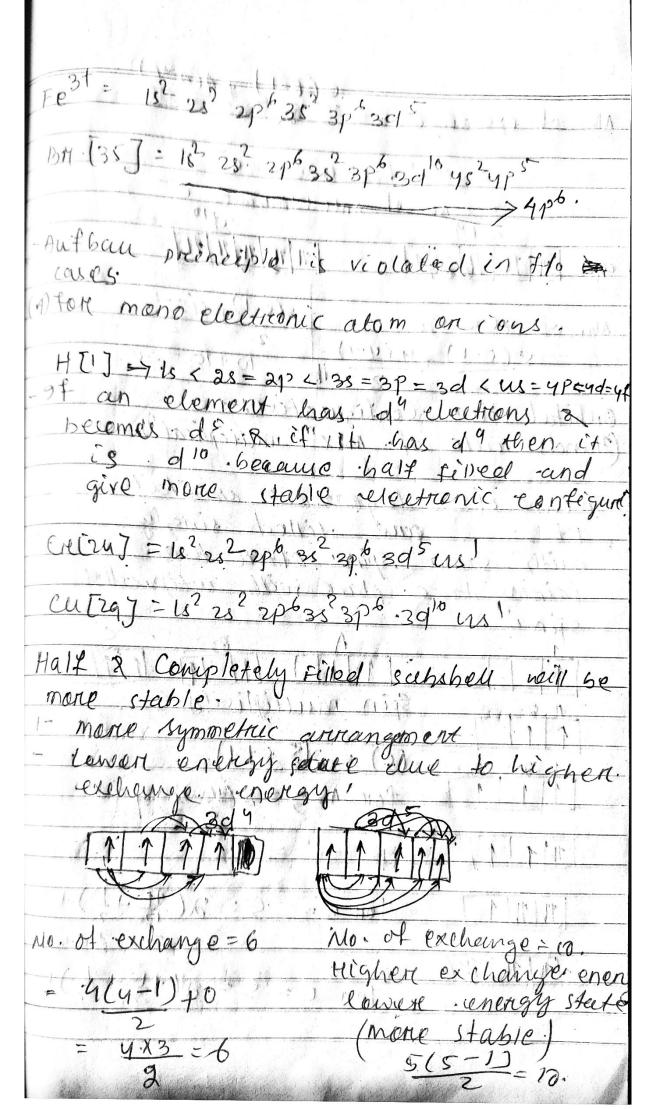












Ma: of exchange = ((1-1) + 1(1-1)) C= NO. of clockwise.e 3d9 Anticlourage 11/11/11/11/11 11/1/11 s(s-1) + s(s-1) No. of exchange. = S=(5-1) + 4(4-1) = 10+10 = 20 Orbital voise Configuration: In case of degenerate orbital gond tilled singly with same spin after then Paining take place with antiparaller Spin multiplicity. (5) = 2(Est1) for 4= 5 = 2(1/2-1) =1 7 on 8 = S = 2(+1++)+1 11/11/11/ Jon C= 5= alt= +12

ingular mustiplicity
for multiplicity - L = 2m. &m = +420-30
FOR C = 1 = 10 1 = 7410
Max the
mander value of spin multiplicity &
max" the value of spin multiplicity & angular multiplicity will be more connect configuration original wice.
configuration original wise.
Paulic exal
Paulis exclusion principle:
U I I I I I I I I I I I I I I I I I I I
have same values of all quantum nos.
11 7 07 - 1.2
He [R] = Is2
111
n=1 021
no.
<u>t = 0</u>
$m = 0 \qquad m = 0$
S = +1/2 S = -1/2
mellation of magnetic mament:-
calculation of magnetic moment:-
n = no. of unfained et in d-orga
n = no, of untained e color-orga
Fe3t = 3d5 = \5(5T2), =\5'8m.
3d3= (3(3+2)= 45 Bm = 3.9 Bm.
> Béfore décimal no. Endicate un paire
Q) .
- which rule vialate.
[1] - 그리고 있다면 그리고 있는 다른 그리고 그리고 있는 사람들이 되었다면 그리고 있는 것이 되었다면 되었다면 되었다면 다른 그리고 있다면 보다 되었다면 보다 되
35 39 — Aufbau. preinciple